# A.O.Smith Commercial Gas Water Heaters

# CYCLONE DE LO 10 10 96% THERMAL EFFICIENCY, DIRECT VENT



**BTH-120** through BTH-500

The A.O. Smith Cyclone Xi family of products represents the industry's most technologically advanced commercial water heaters. The innovative Cyclone Xi design takes performance to its highest level with efficiencies of 95% and 96%. Models are available from 120,000 BTUs and now up to 500,000 BTUs. In addition, the Cyclone Xi features an Intelligent Control System making it the smartest water heater in the industry.

Cyclone Xi provides outstanding hot water output, with dramatic savings on operating costs compared to units with standard 80% efficiency. A.O. Smith's leading-edge engineering delivers conventional power-vent or sealed combustion power direct-vent versatility, low NOx emissions and excellent space-saving characteristics. Powered anodes, standard on all Cyclone Xi models, provide superior tank protection for years of trouble free operation.

### INTELLIGENT CONTROL SYSTEM WITH LCD DISPLAY

- Exclusive A.O. Smith designed control
- Provides detailed water heater status information
- Precise temperature control
- Built-in diagnostics
- Run histrory information

## SUBMERGED COMBUSTION CHAMBER.

#### WITH HELICAL HEAT EXCHANGER COIL

- · Positioned in center of tank, surrounded by water to virtually eliminate radiant heat loss from chamber
- Spiral heat exchanger keeps hot burner gases swirling, uses centrifugal force to maximize efficiency of heat transfer to water in tank
- Spiral heat exchanger prevents scale and sediment from forming on water-side surface, which can reduce energy efficiency over time

#### POWERED ANODES STANDARD ON ALL MODELS

- Provides long-lasting tank protection in varying water conditions
- Does not require maintenance or inspection

#### PERMAGLAS® ULTRA COAT™ GLASS LINING

- Exclusive process provides superior protection against corrosion
- Both sides of heat exchanger coil are lined for protection against flue gas condensate inside coil

#### MECHANICAL VENTING VERSATILITY

- Conventional power-venting or sealed combustion direct venting
- Vents vertically or through sidewall
- Direct-vent intake and exhaust pipe can terminate separately outside building, or through single opening, using concentric vent assembly
- Uses inexpensive PVC, CPVC or ABS pipe for intake and exhaust

#### HIGH EFFICIENCY PRE-MIX POWERED BURNER

- Down-fired pre-mix burner provides optimum efficiency and quiet operation
- Top-mounted burner position prevents condensation from affecting burner operation



SCAQMD Approved, Rule 1146.2 Low NOx for California and Texas

BTH-120-250











BTH-300-500







**ACGSS02407** 

## A.O.Smith



#### **OTHER CYCLONE XI FEATURES**

#### SPACE-SAVING DESIGN FOR INSTALLATION FLEXIBILITY

- Reduced footprint, ease of service, protection from water damage in case of flooding
- Easy to remove top cover for convenient access to serviceable parts
- 0" installation clearances on sides and rear, 2" installation clearance on top, 4" alcove installation clearance in front of unit
- 0" clearance to combustibles, approved for combustible floors

FACTORY-INSTALLED TEMPERATURE AND PRESSURE RELIEF VALVE

**MAXIMUM HYDROSTATIC WORKING PRESSURE: 160 PSI** 

HANDHOLE CLEANOUT

Allows easy access to tank interior for cleaning

**CODES AND STANDARDS** 

- Design-certified by UL (Underwriters Laboratories) International, according to ANSZ21.10.3-CSA4.3 standards governing storage-type water heaters
- Meets ASHRAE/IESNA 90.1-1999• Design-certified by Underwriters Laboratories to NSF standard 5 for 180° F (62° C) water
- Meets SCAQMD Rule 1146.2 for low-NOx emissions
- ASME tank construction optional on 120 to 250 model sizes. ASME tank construction standard on 300,400 and 500 models THREE-YEAR LIMITED TANK WARRANTY
- For complete warranty details, consult written warranty shipped with heater, or contact A. O. Smith

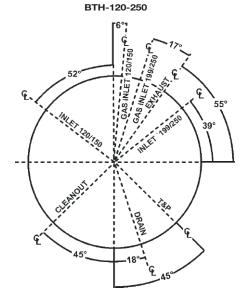
## **INSTALLATION CONSIDERATIONS**

- Condensate Drain This is a fully condensing water heater and should be located near a drain to permit proper disposal of condensate.
- 2. Vent Termination Exhaust gases of this water heater are less than 140° F. In cold climates water vapor in flue gases will condense into a cloud of vapor where the vent exits the building. This vapor can gradually discolor exterior building surfaces. Vent termination should be located where this vapor cloud and potential discoloration are not a concern. Locating vent termination 6" or more from the wall helps vapor from being trapped along a building's face. To avoid this problem, the vent can be terminated on the roof. Always locate vent termination above the maximum snowline, and do not locate vent termination above a walkway.
- 3 Air Intake In cold climates, air intake should be located at least three feet from the vent termination of the water heater and any other appliance vents that discharge moisture-laden air (such as clothes dryers). This will help prevent freeze-over of the intake screen required to prevent foreign objects from entering the intake pipe. Air intake should be located above the maximum snowline.
- 4. Blockage Sensors The water heater is equipped with sensors to shut it down if blockage of vent or air intake occurs. A light on the heater's diagnostic panel will alert service technicians to this problem.
- 5. Noise Vent terminal should be located away from bedroom windows or other areas where blower noise will be objectionable. Avoid venting into corners or confined areas, which will amplify sound. Anchoring intake or vent pipe to walls or ceilings can cause noise to be transmitted to living areas, and isolation mounts should be used where anchoring is required.
- 6 Optional Concentric Vent Kit Helps to minimize unsightly wall/roof penetrations.

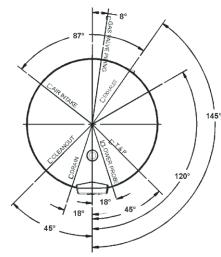
BTH-120 - 300 vent kit p/n 9003910105

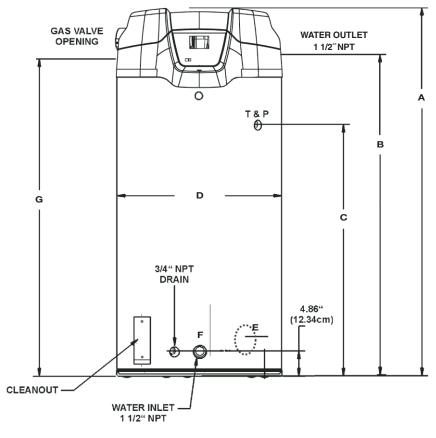
BTH-400 - 500 vent kit p/n 9006144005

# Commercial Gas Water Heaters









#### **INSTALLATION CLEARANCES**

Sides	0"
Front	0"
Rear	0″
Тор	1.5″
To Combustibles*	0″

Approved for combustible floors

GAS VALV	E PIPING
BTH-120	1/2" NPT
BTH-150	3/4" NPT
BTH-199	3/4" NPT
BTH-250	3/4" NPT
BTH-300	1 1/4" NPT
BTH-400	1 1/4" NPT
BTH-500	1 1/2" NPT

	EQUIVALENT ENGTH:
BTH-	using 3" pipe:
120 – 250	50 ft.
BTH-	using 4" pipe:
120 – 250	120 ft.
BTH-	using 3" pipe:
300 – 500	not applicable
BTH-	using 4" pipe:
300 – 500	70 ft.

## **DIMENSIONS AND SHIPPING WEIGHTS**

			SHIP WEIGHT	SHIP WEIGHT					
MODEL	A	В	С	D	E	F	G	STD	ASME
	INCHES/CM	INCHES/CM	INCHES/CM	INCHES/CM	INCHES/CM	INCHES/CM	INCHES/CM	LBS/KG	LBS/KG
BTH-120	55.5/141	44.5/113	35/88.9	27.75/70.5	7.5/19.1	6.3/16	47/119.4	460Lbs/208.7Kg	490Lbs/222.2Kg
BTH-150	75.5/191.8	64.5/163.8	55.5/141	27.75/70.5	7.5/19.1	6.3/16	68/172.7	555Lbs/251.7Kg	595Lbs/269.9Kg
BTH-199, 250	75.5/191.8	64.5/163.8	55.5/141	27.75/70.5	7.5/19.1	6.3/16	72/182.9	555Lbs/251.7Kg	595Lbs/269.9Kg
BTH-300, 400, 500	75.5/191.8	64.5/163.8	50.77/129	33.12/84.1	8/20.3	4.86/12.3	67.25/170.8	N/A	855Lbs/408.2 Kg

Water connections: 1-1/2"

# A.O.Smith Commercial Gas Water Heaters

# CYCLONE UP TO 96% THERMAL EFFICIENCY, DIRECT VENT

#### **RECOVERY CAPACITY**

					U.S. Gallons/Hr and Litres/Hr at TEMPERATURE RISE INDICATED														
MODEL	TYPE OF	INPUT		Thermal	Approx.	Fº	30 Fº	40 Fº	50 Fº	60 Fº	70 Fº	80 Fº	90 Fº	100 Fº	110 Fº	120 Fº	130 Fº	140 Fº	
MODEL	GAS	BTUH	KW	Efficiency	Capacity	C₀	17 Cº	22 Cº	28 Cº	33 Cº	39 Cº	44 Cº	50 Cº	56 Cº	61 Cº	67 Cº	72 Cº	78 Cº	
BTH 120	NATURAL/	120,000		95%	60 U.S. Gal	GPH	461	345	276	230	197	173	154	138	126	115	106	99	
D111 120	PROPANE	35	35		227 Litres	LPH	1744	1308	1046	872	747	654	581	523	476	436	402	374	
BTH 150	NATURAL/	150,000		95%	100 U.S. Gals.	GPH	576	432	345	288	247	216	192	173	157	144	133	123	
D111 130	PROPANE		44		379 Litres	LPH	2179	1635	1308	1090	934	817	726	654	594	545	503	467	
BTH 199	NATURAL/	199,900		95%	100 U.S. Gals.	GPH	767	575	460	384	329	288	256	230	209	192	177	164	
D111 133	PROPANE		58	] 33/8	379 Litres	LPH	2904	2178	1743	1452	1245	1089	968	871	792	726	670	622	
BTH 250	NATURAL/	250,000	250,000		95%	100 U.S. Gals.	GPH	960	720	576	480	411	360	320	288	262	240	221	206
D111 230	PROPANE		73	95/6	379 Litres	LPH	3632	2724	2179	1816	1557	1362	1211	1044	991	908	838	778	
BTH 300	NATURAL/	300,000		96%	130 U.S. Gals.	GPH	1164	873	699	582	499	436	388	349	318	291	269	250	
B111 300	PROPANE		88	30 /8	492 Litres	LPH	4406	3304	2644	2203	1888	1652	1469	1322	1201	1102	1017	945	
BTH 400	NATURAL/	399,900		96%	130 U.S. Gals.	GPH	1552	1164	931	776	665	582	517	465	423	388	359	332	
D111 400	PROPANE	117	117	] 30 /0	492 Litres	LPH	5875	4406	3525	2938	2518	2203	1958	1759	1602	1469	1356	1259	
BTH 500	NATURAL/	499,900		95%	130 U.S. Gals.	GPH	1919	1439	1151	959	822	720	640	576	523	480	443	411	
5111 300	PROPANE		146	35/8	492 Litres	LPH	7263	5447	4358	3631	3113	2724	2421	2179	1981	1816	1676	1556	

Recovery capacities are based on heater performance at 95% and 96% thermal efficiency.

Add "A" to model number when ordering ASME. Optional on 120 - 250 models. Standard on 300 - 500 models.

Maximum gas supply pressure for 120 - 250: 10.5" w.c. natural gas 14" w.c propane. Maximum gas supply pressure for 300-500 10" w.c. natural gas 13" w.c. propane.

Manifold pressure: 4" w.c. natural gas 10" w.c. propane. Electrical requirements: 120 VAC, Blower 2.2 Amps FL, Igniter 4.0 Amps

SUGGESTED SPECIFICATION
(Natural or Propane) gas water heater(s) shall be A. O. Smith Cyclone Xi model # or equal, with up to 96% thermal efficiency, a storage capacity of gallons, an input rating of BTUs per hour, a recovery rating of gallons per hour (gph) at 100° F riseand a maximum hydrostatic working pressure of 160 PSI. Water heater(s) shall: 1. Have seamless glass-lined steel tank construction, with glass lining applied to all water-side surfaces after the tank has been assembled and welded; 2. Have a spiral-shaped heat exchanger placed entirely inside the tank, which shall be glass-lined to protect against acidic flue gas condensate; 3. Have foam insulation and an ASME-rated temperature and pressure relief valve; 4. Have a down-fired power burner designed for precise mixing of air and gas for optimum efficiency, requiring no special calibration on start-up; 5. Be approved for 0" clearance to combustibles.
Heater shall be supplied with maintenance-free powered anode.
The control shall be an integrated solid-state temperature and ignition control device with integral diagnostics, graphic user interface, fault history display, and shall have digital temperature readout.
The water heater(s) shall: 1. Be design-certified by UL (Underwriters Laboratories), according to ANSZ21.10 standards governingstorage-type water heaters; 2. Meet ASHRAE/IESNA 90.1-1999; 3. Be design-certified by Underwriters Laboratories for 180° F (62° C) water; 4. Meet SCAQMD Rule 1146.2 for low-NOx emissions.
For conventional-vent specification: The BTH-120 - 250 water heater(s) shall be suitable for venting in 3" PVC pipe for a total equivalent distance of 50 ft and 4" PVC pipe for a total equivalent distance of 120 ft.
The BTH-300 - 500 water heater(s) shall be suitable for venting only in 4" PVC pipe, for a total equivalent distance of 70 ft.
For sealed-combustion direct-vent specification: The BTH-120 - 250 water heater(s) shall be suitable for venting with (3" or 4") diameter PVC pipe for a total equivalent distance of (50 ft or 120 ft) feet. [Alternative venting: the heater(s) shall be suitable for sealed combustion direct venting using a (3" or 4") diameter PVC exhaust pipe for a total distance of (50 ft or 120 ft) equivalent feet of vent and (50 ft or 120 ft) equivalent feet of intake.]
The BTH-300 - 500 water heater(s) shall be suitable for sealed combustion direct-vent using only 4" diameter PVC pipe and 4" diameter PVC exhaust pipe for a total equivalent distance of 70 ft.
Operation of the water heater(s) in a closed system where thermal expansion has not been compensated for (with a properly sized thermal expansion tank) will

For Technical Information and Automated Fax Service, call 800-527-1953. A. O. Smith reserves the right to make product changes or improvements without prior notice.

Page 4 of 4

**ACGSS02407** 

December 2007R Printed in U.S.A.

void the warranty.